



Male header (for PCBs); Straight solder pin $1 \times 1 \text{ mm}$; 2-pole; Pin spacing 3.5 mm / 0.138 in; 100% protected against mismating; with closed end; Vertical PCB mounting

Item No.: 734-132

Male header (for PCBs); Straight solder pin 1 x 1 mm; 2-pole; Pin spacing 3.5 mm / 0.138 in; 100% protected against mismating; with closed end; Vertical PCB mounting

Marking

RoHS ✓ Compliant

Business data		
Supplier	WAGO	
Item no.	734-132	
GTIN / EAN	4044918847490	
Content	1	
Order amount	200	
Customer item number		


Notes

Item description:1 x 1mm pin cross section allows nominal current up to 10A100% protected against mismating Coding option available

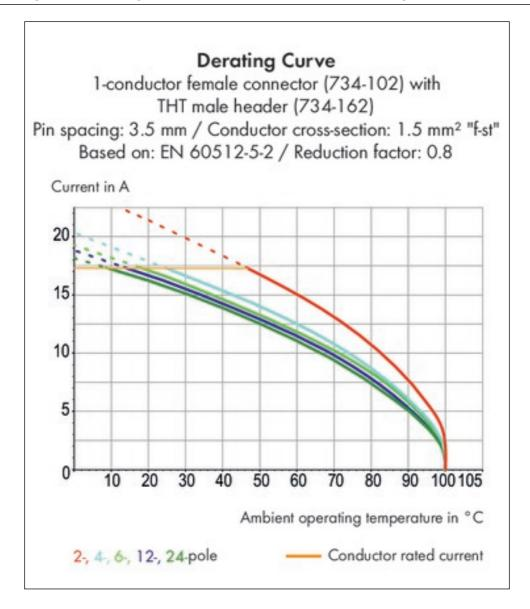
Technical data		
Miscellaneous		
No. of poles	2	
Pin spacing	3.5 mm (0.138 in)	
Color	light gray	

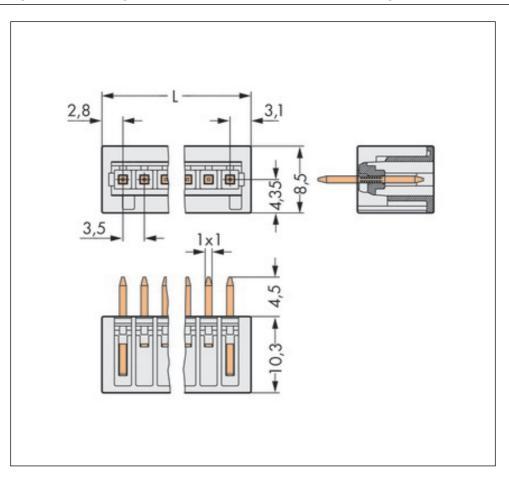
Technical data		
Ratings per	IEC/EN 60664-1	
Rated voltage (III / 3) [V]	160 [V]	
Rated impulse voltage (III / 3) [kV]	2.5 [kV]	
Rated voltage (III/2) [V]	160 [V]	
Rated impulse voltage (III / 2) [kV]	2.5 [kV]	
Rated voltage (II / 2) [V]	320 [V]	
Rated impulse voltage (II / 2) [kV]	2.5 [kV]	
Rated current [A]	10 [A]	
Legend for ratings	(III / 2) Overvoltage category III /	
Number of levels	1	
Solder pin length [mm]	4.5 [mm]	
Drilled hole diameter (tolerance) [mm]	1.4(+ 0.1) [mm]	
Material group	1	
Insulating material	Polyamide 66 (PA 66)	
Flammability class per UL94	VO	
Limit temperature range	-60 100 °C	
Contact material	Electrolytic copper (Ecu)	
Contact plating	tin-plated	
Fire load [MJ]	0.011 [MJ]	
Weight [g]	0.56 [g]	
Width	9.4 mm / 0.37 Inch	
Height	14.8 mm / 0.583 Inch	
Height from the surface	10.3 mm / 0.406 Inch	
Depth	8.5 mm / 0.335 Inch	

Images & drawings



WAGO Kontakttechnik GmbH & Co. KG





Address

WAGO Kontakttechnik GmbH & Co. KG Hansastr. 27 32423 Minden Telefon: 0571/887-0 Fax: 0571/887-169 http://www.wago.com © WAGO Kontakttechnik GmbH & Co. KG Technische Änderungen und Irrtümer vorbehalten.