


DATASHEET

SMD • B 12-215/G6C-BN2P2L/3C



Features

- Package in 8mm tape on 7" diameter reel.
- Compatible with automatic placement equipment.
- Compatible with infrared and vapor phase reflow solder process.
- Mono-color type.
- Pb-free.
- The product itself will remain within RoHS compliant version.

Description

- The 12-215 SMD LED is much smaller than lead frame type components, thus enable smaller board size, higher packing density, reduced storage space and finally smaller equipment to be obtained.
- Besides, lightweight makes them ideal for miniature applications. etc.

Applications

- Telecommunication: indicator and backlighting in telephone and fax.
- Flat backlight for LCD, switch and symbol.
- General use.

Copyright © 2010, Everlight All Rights Reserved. Release Date :14.Jan.2014. Issue No: DSE-0010575 Rev.1

www.everlight.com

LifecyclePhase:

: 1

Revision

正式發行 Approved



Device Selection Guide

Chip Materials	Emitted Color	Resin Color	
AlGaInP	Brilliant Yellow Green	Water Clear	

Absolute Maximum Ratings (Ta=25)

Parameter	Symbol	Rating	Unit
Reverse Voltage	V_R	5	V
Forward Current	l _F	25	mA
eak Forward Current (Duty 1/10 @1KHz)	I _{FP}	60	mA
Power Dissipation	Pd	60	mW
Electrostatic Discharge	ESD _{HBM}	2000	V
Operating Temperature	T_{opr}	-40 ~ +85	
Storage Temperature	Tstg	-40 ~ +90	
Soldering Temperature	Tsol		or 10 sec. 3 sec.

Revision

: 1



Electro-Optical Characteristics (Ta=25

Parameter	Symbol	Min.	Тур.	Max.	Unit	Condition
Luminous Intensity	lv	36.0		72.0	mcd	_
Viewing Angle	2θ _{1/2}		130		deg	_
Peak Wavelength	λр		575		nm	
Dominant Wavelength	λd	567.5		575.5	nm	− I _F =20mA
Spectrum Radiation Bandwidth	λ		20		nm	_
Forward Voltage	V _F	1.7		2.3	V	
Reverse Current	I _R			10	μА	V _R =5V

Note:

- 1. Tolerance of Luminous Intensity: ±11%
- 2. Tolerance of Dominant Wavelength ±1nm
- 3. Tolerance of Forward Voltage: ±0.05V

Revision

Release Date:2014-01-16 16:06:38.0

Downloaded From Oneyac.com



Bin Range of Luminous Intensity

Bin Code	Min.	Max.	Unit	Condition
N2	36.0	45.0		
P1	45.0	57.0	mcd	I _F =20mA
P2	57.0	72.0	-	

Bin Range Of Dom. Wavelength

Bin Code	Min.	Max.	Unit	Condition
C15	567.5	569.5	_	_
C16	569.5	571.5		I _F =20mA
C17	571.5	573.5	- nm	
C18	573.5	575.5	-	

Bin Range Of Forward Voltage

Bin Code	Min.	Max.	Unit	Condition	
19	1.7	1.8			
20	1.8	1.9			
21	1.9	2.0	\ <u>\</u>	I =20m A	
22	2.0	2.1	V	I _F =20mA	
23	2.1	2.2			
24	2.2	2.3	_		

Note:

1. Tolerance of Luminous Intensity: ±11%

2. Tolerance of Dominant Wavelength ±1nm

3. Tolerance of Forward Voltage: ±0.05V

4

Revision

Copyright © 2010, Everlight All Rights Reserved. Release Date 14.Jan-2014. Issue No: DSE-0010575 Rev.1

www.everlight.com

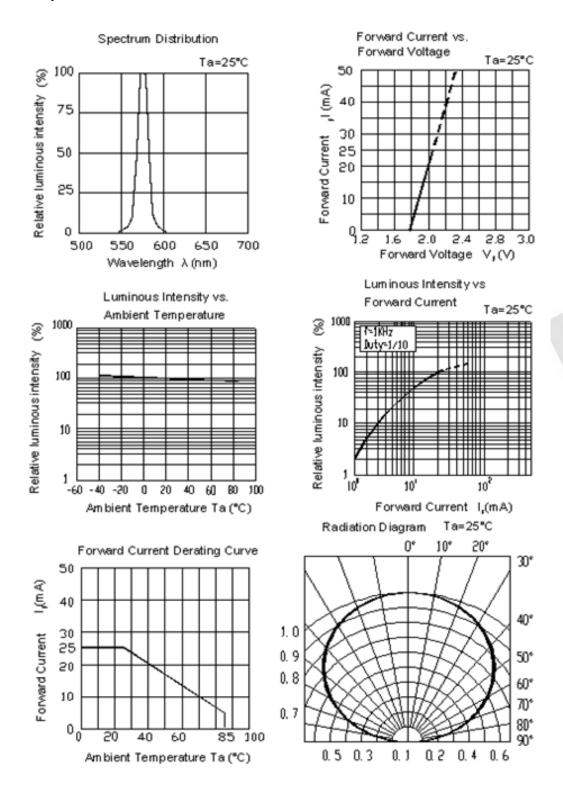
LifecyclePhase: 正式發行 Approved

: 1

E-mired Period: Forever



Typical Electro-Optical Characteristics Curves



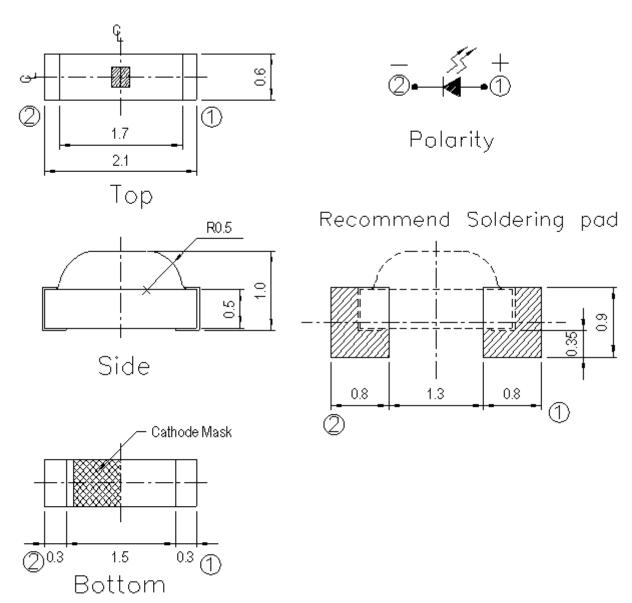
Revision

Release Date: 2014-01-16 16:06:38.0

LifecyclePhase: Approved

: 1

Package Dimension



Suggested pad dimension is just for reference only. Please modify the pad dimension based on individual need.

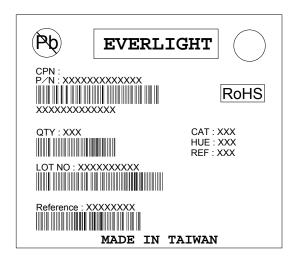
Note: Tolerances unless mentioned ±0.1mm. Unit = mm

Revision

: 1

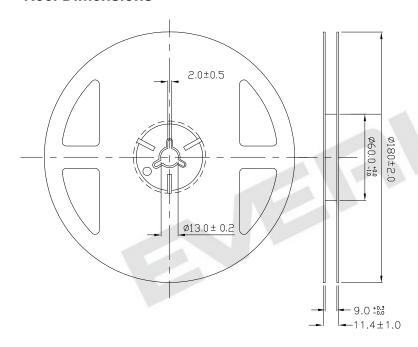


Label Explanation



- · CPN: Customer's Product Number
- P/N: Product Number
- · QTY: Packing Quantity
- CAT: Luminous Intensity Rank
- HUE: Chromaticity Coordinates & Dom. Wavelength Rank
- REF: Forward Voltage Rank
- · LOT No: Lot Number

Reel Dimensions



Note: The tolerances unless mentioned is ± 0.1 mm ,Unit = mm

/

Revision

Copyright © 2010, Everlight All Rights Reserved. Release Date 14.Jan-2014. Issue No: DSE-0010575 Rev.1

www.everlight.com

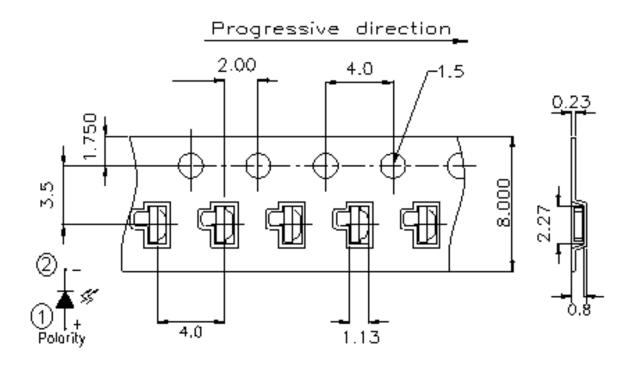
LifecyclePhase:

: 1

正式發行 Approved

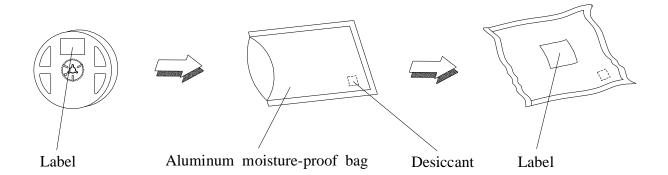


Carrier Tape Dimensions: Loaded quantity 3000 PCS per reel



Note: The tolerances unless mentioned is ± 0.1 mm ,Unit = mm

Moisture Resistant Packaging



Revision

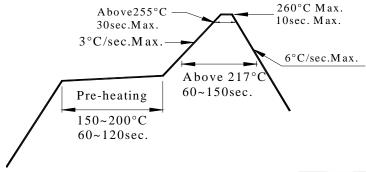


Precautions For Use

1. Over-current-proof

Customer must apply resistors for protection, otherwise slight voltage shift will cause big current change (Burn out will happen).

- 2. Storage
- 2.1 Do not open moisture proof bag before the products are ready to use.
- 2.2 Before opening the package: The LEDs should be kept at 30 or less and 90%RH or less.
- 2.3 After opening the package: The LED's floor life is 1 year under 30 or less and 60% RH or less.
- If unused LEDs remain, it should be stored in moisture proof packages.
- 2.4 If the moisture absorbent material (silica gel) has faded away or the LEDs have exceeded the storage time, baking treatment should be performed using the following conditions. Baking treatment: 60±5 for 24 hours.
- 3. Soldering Condition
- 3.1 Pb-free solder temperature profile

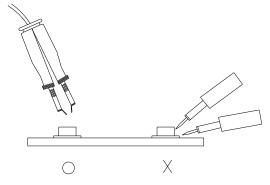


- 3.2 Reflow soldering should not be done more than two times.
- 3.3 When soldering, do not put stress on the LEDs during heating.
- 3.4 After soldering, do not warp the circuit board.
- 4. Soldering Iron

Each terminal is to go to the tip of soldering iron temperature less than 350 for 3 seconds within once in less than the soldering iron capacity 25W. Leave two seconds and more intervals, and do soldering of each terminal. Be careful because the damage of the product is often started at the time of the hand solder.

5.Repairing

Repair should not be done after the LEDs have been soldered. When repairing is unavoidable, a double-head soldering iron should be used (as below figure). It should be confirmed beforehand whether the characteristics of the LEDs will or will not be damaged by repairing.



Revision

Copyright © 2010, Everlight All Rights Reserved. Release Date 14.Jan-2014. Issue No: DSE-0010575 Rev.1

www.everlight.com

: 1 LifecyclePhase: Approved

Figure 1 ---- ired Period: Forever



Application Restrictions

High reliability applications such as military/aerospace, automotive safety/security systems, and medical equipment may require different product. If you have any concerns, please contact Everlight before using this product in your application. This specification guarantees the quality and performance of the product as an individual component. Do not use this product beyond the specification described in this document.



10

Revision

Copyright © 2010, Everlight All Rights Reserved. Release Date 14.Jan-2014. Issue No: DSE-0010575 Rev.1

www.everlight.com

Release Date: 2014-01-16 16:06:38.0

_____F---ired Period: Forever

: 1

单击下面可查看定价,库存,交付和生命周期等信息

>>Everlight(亿光)