

Miniature PCB Relay PCJ

- 1pole 3A/5A, 1 form A (NO) contact
- Sensitive coil 200mW
- Ambient temperature 85°C
- RoHS compliant (Directive 2002/95/EC)
- WG version : Product in accordance to IEC60335-1



勝 特 力 材 料 886-3-5773766 胜特力电子(上海) 86-21-34970699

F0276-C



(VDE) **TAL** (I) COC

Typical applications Home appliances

Approvals

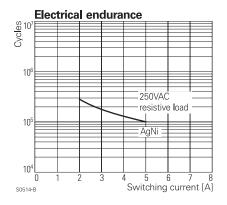
VDE 40009151, UL E58304, CSA LR48471-211, CQC 03001008593

Technical data of approved types on request

Contact Data	
Contact arrangement	1 form A (NO)
Rated voltage	250VAC
Max. switching voltage	30VDC, 250VAC
Rated current	3A/5A
Switching power	1,250VA, 150W
Contact material	AgNi
Min. recommended contact load	100mA, 5VDC
Initial contact resistance	100mΩ at 1A, 6VDC
Frequency of operation, with/without load	1800/18000h ⁻¹
Operate/release time max.	10/4ms
Electrical endurance	
3A version: 250VAC, resistive,	100x10 ³ ops.
5A version: 250VAC, resistive,	$100x10^{3}$ ops.

Contac	ct ratings				
Type	Contact	Load	Cycles		
IEC 61	810				
PCJ	form A (NO)	5A,250V	AC, $\cos \varphi = 1$,	85°C	100x10 ³
PCJ	form A (NO)	2A,250V	AC, $\cos \varphi = 0.6$	85°C	100x10 ³
PCJ	form A (NO)	3A,250V	AC, $\cos \varphi = 1$,	105°C	100x10 ³
UL 508	3				
PCJ	form A (NO)	5A,250V	AC, general us	e, 85°C	6x10 ³
PCJ	form A (NO)	3A,250V	AC, $\cos \varphi = 1$,	85°C	100x10 ³
PCJ	form A (NO)	3A,250V	AC, $\cos \varphi = 1$,	105°C	100x10 ³

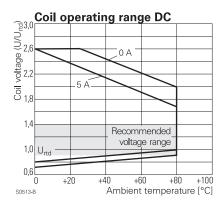
>10x10⁶ operations Mechanical endurance



Coil Data		
Coil voltage range	3 to 24VDC	
Coil insulation system according UL		
Standard Version:	class 105 (A)	
WG version:	class 155 (F)	

Coil versions, DC coil							
Coil	Rated	Operate	Release	Coil	Rated coil		
code	voltage	voltage	voltage resistance		power		
	VDC	VDC	VDC	Ω±10%	mW		
03	3	2.25	0.15	45	200		
05	4	3.75	0.25	125	200		
06	6	4.50	0.3	180	200		
09	9	6.75	0.45	405	200		
12	12	9.00	0.6	720	200		
18	18	13.50	0.9	1620	200		
24	24	18.00	1.2	2880	200		

All figures are given for coil without pre-energization, at ambient temperature +23°C.



750V _{rms}	
4000V _{rms}	
10000V _{rms}	
1000ΜΩ	
≥ 7.5/8mm	
	4000V _{rms} 10000V _{rms} 1000MΩ

S0511-AB



Packaging/unit

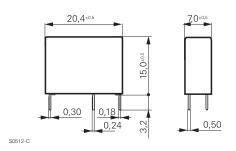
Miniature PCB Relay PCJ (Continued)


Other Data Material compliance: EU RoHS/ELV, China RoHS, REACH, Halogen content refer to the Product Compliance Support Center at www.te.com/customersupport/rohssupportcenter Ambient temperature -40 to 85°C (105°C) Category of environmental protection IEC 61810 RTII - flux proof, RTIII - wash tight Vibration resistance (functional) 10 to 50Hz, 1.5mm double amplitude Shock resistance (functional) IEC 60068-2-27 (half sine) 98m/s², 11ms Terminal type PCB-THT Weight 4g Resistance to soldering heat THT IEC 60068-2-20 260°C/5s

box/1000 pcs.

PCB layout / terminal assignment Bottom view on solder pins 11,5 7,0 1,05 S=511-AA

Dimensions





*) Wash tight WG version on request

勝 特 力 材 料 886-3-5773766 胜特力电子(上海) 86-21-34970699 胜特力电子(深圳) 86-755-83298787 Http://www.100y.com.tw



Miniature PCB Relay PCJ (Continued)

Product code	Version	Contact	Cont. material	Coil version	Coil	Sealing	Part number
PCJ-103D3M,301	3A	1 form A (NO)	AgNi	200mW	3VDC	Flux proof	1721081-1
PCJ-105D3M,301					5VDC		1721081-2
PCJ-106D3M,301					6VDC		1721081-3
PCJ-109D3M,301					9VDC		1721081-4
PCJ-112D3M,301					12VDC		1721081-5
PCJ-124D3M,301					24VDC		1721081-7
PCJ-103D3MH,301					3VDC	Wash tight	1721081-8
PCJ-105D3MH,301					5VDC		1721081-9
PCJ-106D3MH,301					6VDC		1-1721081-0
PCJ-109D3MH,301					9VDC		1-1721081-1
PCJ-112D3MH,301					12VDC		1-1721081-2
PCJ-124D3MH,301					24VDC		1-1721081-4
PCJ-103D3M-WG	5A				3VDC	Flux proof	1721547-1
PCJ-105D3M-WG					5VDC		1721547-2
PCJ-106D3M-WG					6VDC		1721547-3
PCJ-109D3M-WG					9VDC		1721547-4
PCJ-112D3M-WG					12VDC		1721547-5
PCJ-124D3M-WG					24VDC		1721547-7
PCJ-103D3MH-WG					3VDC	Wash tight	1721547-8
PCJ-105D3MH-WG					5VDC		1721547-9
PCJ-106D3MH-WG					6VDC		1-1721547-0
PCJ-109D3MH-WG					9VDC		1-1721547-1
PCJ-112D3MH-WG					12VDC		1-1721547-2
PCJ-124D3MH-WG					24VDC		1-1721547-4

勝 特 力 材 料 886-3-5773766 胜特力电子(上海) 86-21-34970699 胜特力电子(深圳) 86-755-83298787